





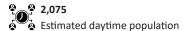


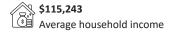


DEMOGRAPHICS

1 MILE

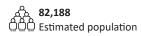








3 MILE





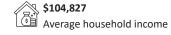














DRIVE TIME POPULATION

















SITE PLAN

SUITE	TENANT	SIZE
Building	Available	3,629 SF

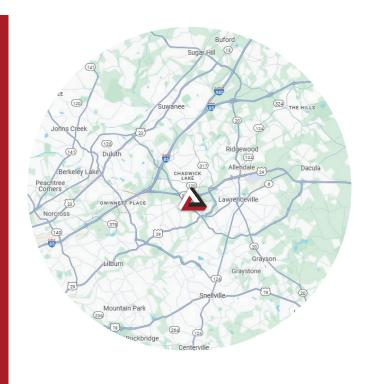






HIGHLIGHTS

- Freestanding Former Medical Office 3,629 SF on 0.89 Acres.
- Access from multiple points on Sugarloaf Pkwy and Five Forks
 Trickum Rd via cross-access roads.
- Located just off the intersection of Five Forks Trickum (VPD) and Sugarloaf parkway (VPD).
- Boasting very strong traffic counts in a high-income area with average household incomes over \$100,000 in a 1-, 3-, and 5-mile radius.
- Over 340,000+ people in a 5-mile radius.





45,000 on Sugarloaf Pkwy 8,840 on Five Forks Trickum Rd SW



Full access from Sugarloaf Pkwy Cross access from Five Forks Trickum Rd



Signage options available.

